HOMELESSNESS AND ROUGH SLEEPING STRATEGY 2023-2027

Department of Community and Children's Services



Performance Metrics

Year 2024/25 – Q3

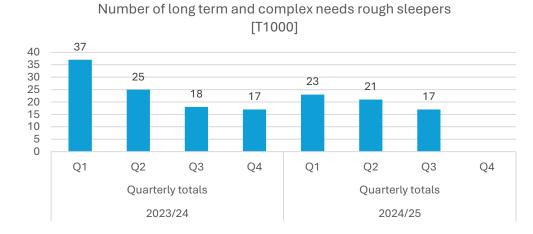
Priority Area 1: Providing rapid, effective and tailored interventions

1.1 Statutory homelessness is prevented and relieved (Pt7 Housing Act)

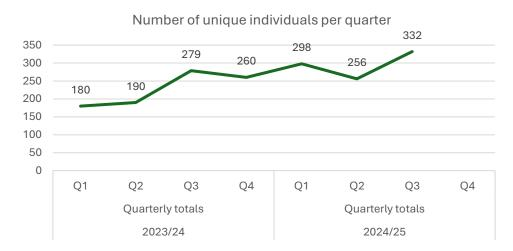


Source: Jigsaw

1.3. Decrease in City T1000 cohort seen rough sleeping

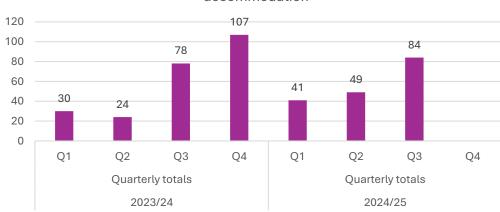


1.2. Reduction in the number of individuals rough sleeping (R1)



Source: Chain

1.4. Number of people rough sleeping who have moved into accommodation

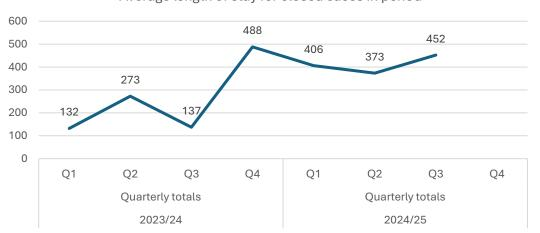


Number of people rough sleeping who have moved into accommodation

Source: SITRS

Priority Area 2: Securing access to suitable and affordable accommodation

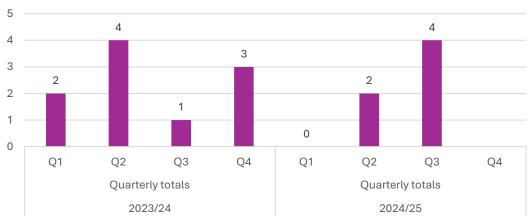
2.1. Reduction in the length of statutory temporary accommodation stays



Average length of stay for closed cases in period

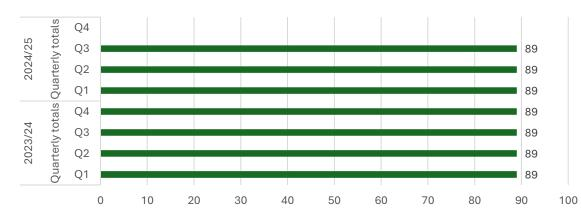
Source: Jigsaw

2.3. Increase in the number of people accessing private rented sector tenancies



Number of people accessing the private rented sector [statutory homelessness and rough sleepers]

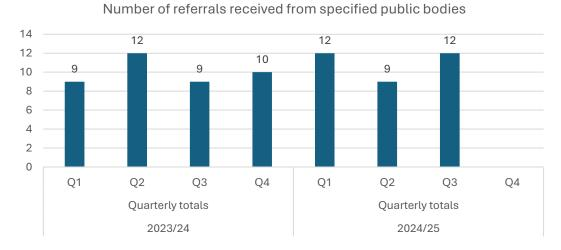
2.2. Increase in the supply of properties available to individuals' facing homelessness or are rough sleeping



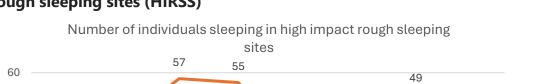
Number of properties available in City of London pathway

Source: RISE

Priority Area 3: Working collaboratively



3.1. Increase in the number of referrals received under S.213b Duty to Refer



23

Q1

42

Q2

Q3

Quarterly totals

2024/25

Q4

3.2. Reduction in the number of individuals rough sleeping in high impact rough sleeping sites (HIRSS)

Source: Chain

50

40

30

20

10

0

34

Q1

34

Q2

Quarterly totals

2023/24

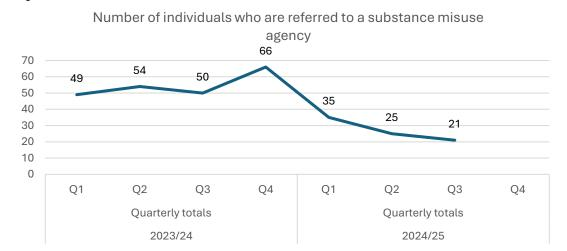
Q3

Q4

Source: Jigsaw

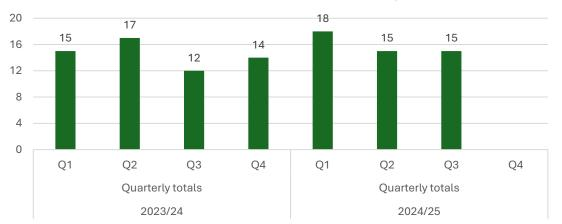
Priority Area 4: Support beyond accommodation

4.1. Individuals with an assessed substance misuse need are referred to a specialist agency



Source: CHAIN, Rise

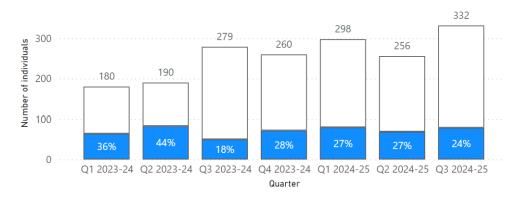
4.3. Increase in the number of service users accessing education, employment or training



Opportunities created in the Pathway or for rough sleepers

4.2. Increase in the number of rough sleepers registered with a GP

Proportion of rough sleepers known to be registered with a GP [as a proportion of 1.2]



Source: Chain

Source: Local

HOMELESSNESS AND ROUGH SLEEPING STRATEGY 2023-2027

Department of Community and Children's Services

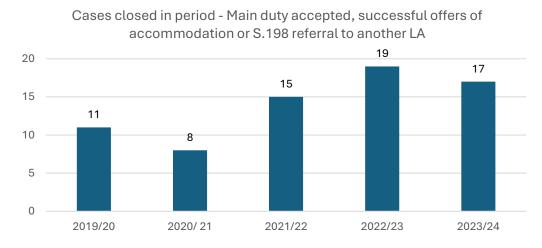


Annual trend data

Year 2019 to 2024

Priority Area 1: Providing rapid, effective and tailored interventions

1.1 Statutory homelessness is prevented and relieved (Pt7 Housing Act)



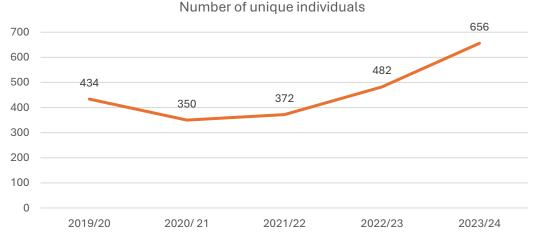
<u>Source</u>: Jigsaw

1.4. Number of people rough sleeping who have moved into accommodation

Number of people rough sleeping who have moved into

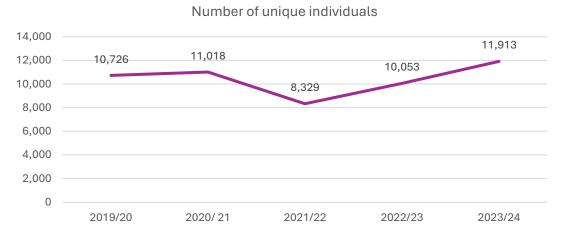


1.2. Reduction in the number of individuals rough sleeping (R1)



<u>Source</u>: Chain

1.5. Annual total of unique individuals seen rough sleeping in Greater London (additional)



Source: SITRS

Source: Chain

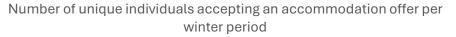
Priority Area 1: Providing rapid, effective and tailored interventions

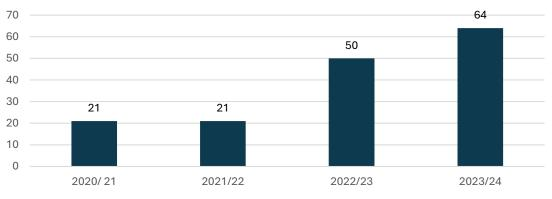
1.6a. Nights under SWEP activation (additional)



Source: Chain

1.6b. Number of individuals accepting SWEP offer (additional)

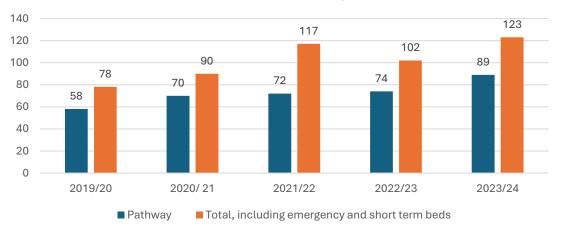




Source: Chain

Priority Area 2: Securing access to suitable and affordable accommodation

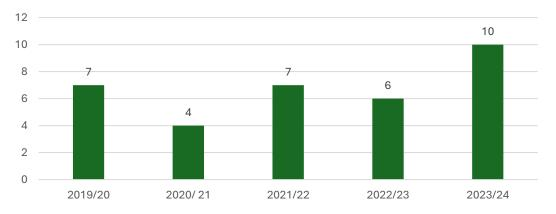
2.2. Increase in the supply of properties available to individuals' facing homelessness or are rough sleeping



Total beds available in supported or emergency accommodation

2.3. Increase in the number of people accessing private rented sector tenancies

Number of people accessing the private rented sector [statutory homelessness and rough sleepers]

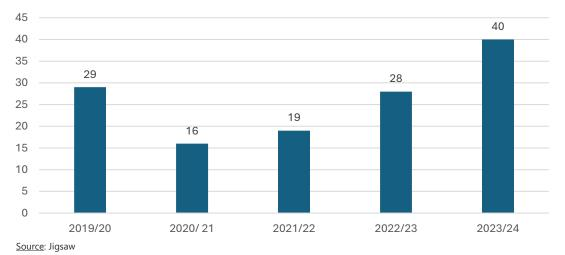


Source: RISE and H-

Source: RISE

Priority Area 3: Working collaboratively

3.1. Increase in the number of referrals received under S.213b Duty to Refer



Number of referrals received from specified public bodies